


PRODUCTS & SOLUTIONS



Your complete wall solution.


Completely *awesome*, that is! Engineers and architects around the world use Redi-Rock to design proven, aesthetic retaining wall solutions that solve real issues in their communities.




STRONG. FLEXIBLE. BEAUTIFUL.

Yes, we're talking about retaining walls here! Anywhere you need a retaining wall, Redi-Rock can help you create usable land. How are engineers, developers, installers, and homeowners using Redi-Rock today?



















WATER

Redi-Rock walls help protect shorelines, create space for stormwater channels and retention ponds, and save neighborhoods from flooding. That's because these walls can be built with minimal space requirements, are easy to install, and can be reinforced to withstand incredible storms.

RESIDENTIAL
Whether you need to create flat space on a hilly lot or protect your home from erosion, Redi-Rock provides the flexibility you need.

RAIL For ra

For rail projects, space is often limited and live loads are a major issue. Designers turn to Redi-Rock for rail projects because the engineering makes a ton of sense in these conditions.

MUNICIPALITIES

Redi-Rock's superior aesthetics allow municipalities to create a great look throughout their infrastructure projects. Redi-Rock is also incredibly easy to install, meaning that municipalities can often use their own crews for installing Redi-Rock walls.

DEVELOPMENTS

Developments need a retaining wall that will maximize usable land and install quickly. Redi-Rock walls are an ideal solution for leveling lots, supporting buildings, and making space for parking.

> POWER INDUSTRY

When new electrical substations are going in, they need a level area for construction. Unlike many other retaining wall options, Redi-Rock walls can be built incredibly close to property lines.

7 BRIDGES

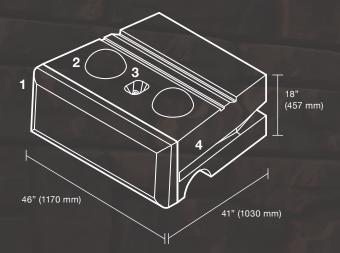
Whether you need abutments, wing walls, or retaining walls leading up to your bridge, you can design a solution using Redi-Rock.

ROADS/HIGHWAYS

A simple construction sequence allows you to minimize right-of-way requirements and keep traffic moving. Because these massive blocks stack together using a knob-and-groove system, it's like you're playing with giant Lego blocks!

SOLUTION GRAVITY RETAINING WALLS


Like Atlas, these massive blocks literally hold up the earth—the sheer size and weight of each block utilizes the power of gravity to create strong, beautiful walls. The Redi-Rock gravity system minimizes excavation and features multiple batter options to allow taller walls.



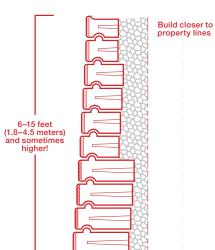
41" (1030 mm) Gravity Middle

2240–2300 pounds (1015–1050 kilograms) 5.75 square feet of face (0.5 square meters)

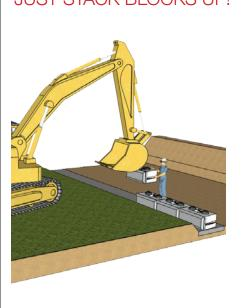
- **1** Multiple texture choices provide various aesthetic options.
- **2** Knobs interlock with bottom grooves to create a stable wall without using reinforcement.
- 3 The lifting hook is used to safely lift blocks into place.
- 4 Fork slots allow heavy machinery to pick up multiple blocks.



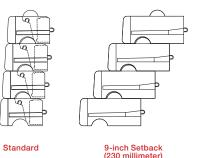
HARNESS THE POWER OF GRAVITY

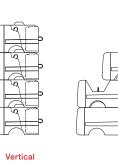


SIMPLIFY INSTALLATION— JUST STACK BLOCKS UP!



DESIGN THE MOST EFFICIENT SOLUTION BY COMBINING MULTIPLE BATTER OPTIONS





GRAVITY WALLS CAN BE USED FOR:





Building Closer to Property Lines

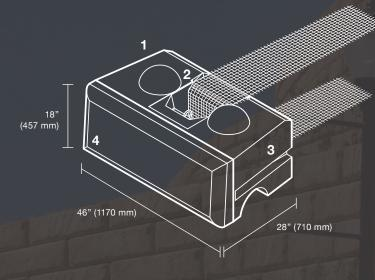
Supporting Bridges

Designing Landscape Elements

Creating Usable Space

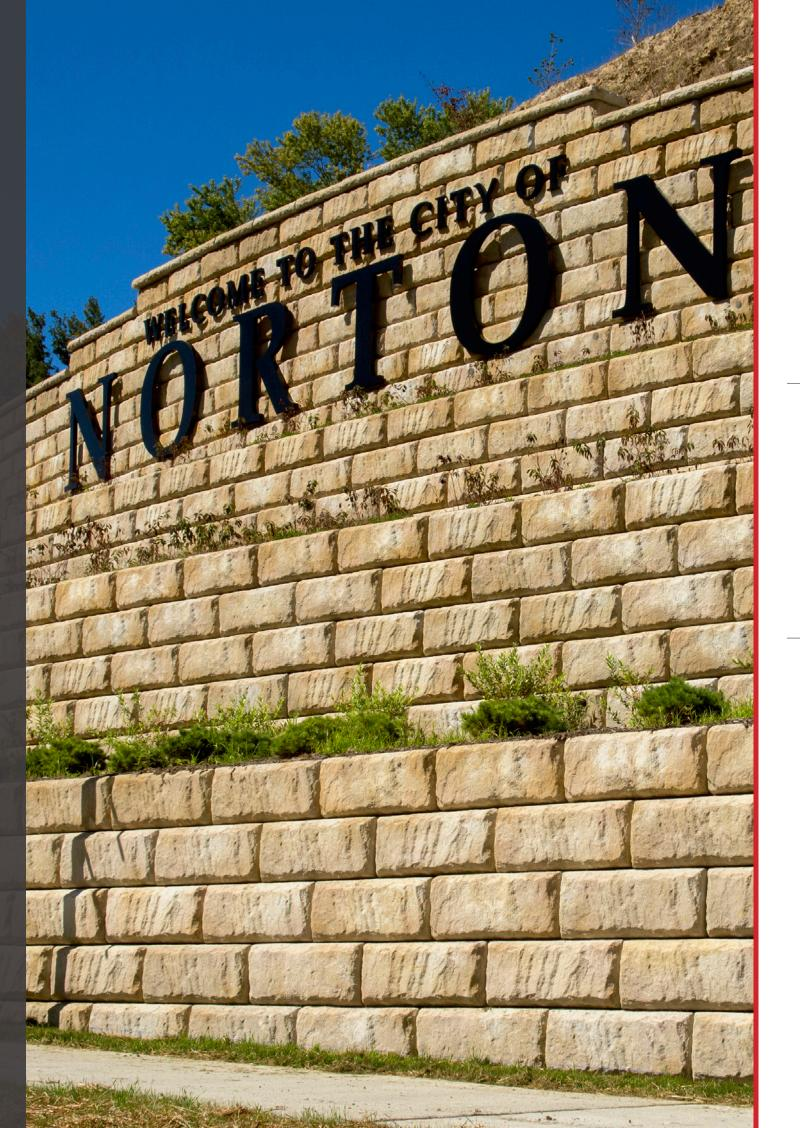
REINFORCED RETAINING WALLS


Redi-Rock's Positive Connection (PC) System uses geogrid reinforcement in an entirely new way—strips wrap completely through the block, eliminating the chance of connection failure.




28" (710 mm) PC Middle 1450–1520 pounds (660–690 kilograms) 5.75 square feet of face (0.5 square meters)

- 1 Each PC block weighs a half-ton or more.
- **2** The grid wraps through each block, creating a weight-independent connection—a huge benefit for seismic and high live-load situations.
- **3** PC blocks utilize installation-friendly features—fork slots and lifting hooks for placing blocks, and knob and grooves for positioning.
- **4** All Redi-Rock textures are available in each block type; ask your local manufacturer for more details about what is available to you.





OPTIMIZE DESIGN EFFICIENCY— USE GRID WHERE IT'S NEEDED



PC WALLS ARE GREAT OPTIONS FOR:



Handling Live Loads



Creating Space



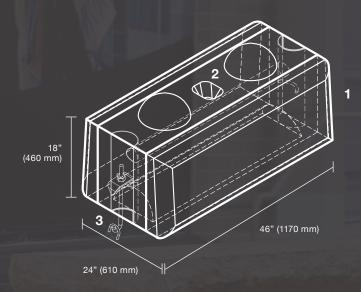
Supporting Bridges



Weathering Storms

SOLUTION FREESTANDING WALLS


Redi-Rock freestanding walls feature texture on two or three sides, creating beautiful above-grade walls that coordinate with all Redi-Rock products. Plus, they install easily, stacking up like Lego blocks!



Straight Middle Block

1265–1405 pounds (640–575 kilograms) 11.5 square feet of face (1 square meter)

- 1 Freestanding blocks are available with texture on two or
- **2** A cast-in lifting hook allows for easy installation using a chain and hook, or the blocks can be installed using a specialty grapple lift.
- 3 Optional force protection can be installed using posttensioned cable and/or J-bolts and clips to interlock blocks.



YOU CAN USE REDI-ROCK FREESTANDING WALLS TO:



Create Barriers



Construct Signage



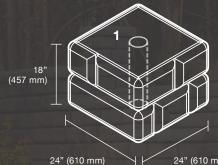
Build Force Protection Walls



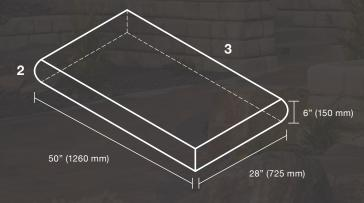
Design Landscaping

SOLUTION COLUMNS, STEPS & CAPS

Redi-Rock's column, step, and cap blocks allow you finish your project beautifully, coordinating perfectly with any texture. Realistic stone aesthetics combine with the durability of wet-cast concrete to give you a strong, long-lasting finish.




Column Block 730-825 pounds (330–375 kilograms)



Step/Cap Block 390-665 pounds (180-300 kilograms)

- 1 Column blocks can be solid-cast, or can incorporate a hollow core for lighting conduits or wiring. They can even
- or five sides, ensuring a beautiful finish from any angle.
- 3 Cap blocks are also available in a smaller size than pictured here—28 inches x 28 inches x 6 inches (725 millimeters x 725 millimeters x 150 millimeters), which is the perfect size to top a column.



WITH REDI-ROCK ACCESSORIES, YOU CAN:



Create a Seat Wall



Design Large or Small Staircases



Integrate Fencing With Columns



Finish Your Retaining Wall

TEXTURES TO MAKE YOUR PROJECT LOOK AWESOME


Texture and color are two factors that can turn your wall project into a masterpiece your neighbors and colleagues will envy. With Redi-Rock, you can give your project deep, natural textures and colors that blend in with your unique local landscape. These detailed textures bring together the beauty of natural stone with the engineered durability of a precast concrete system.


Three main Redi-Rock textures are available—Limestone, Cobblestone, and Ledgestone. And if your project needs something different, custom options are available too! The Redi-Rock team has decades of combined experience in crafting unique custom wall textures, which you can learn more about online.

Since naturally-occurring colors vary throughout the world, so do Redi-Rock color options. Contact your local manufacturer to learn about offerings in your region.

redi-rock.com/textures







LEDGESTONE

Redi-Rock Ledgestone is extremely popular because of its random, stacked stone appearance. Ten reversible face molds offer up to 115 square feet (10.5 square meters) of non-repeating pattern.



COBBLESTONE

With Redi-Rock Cobblestone, each block has the appearance of six smaller blocks, but still weighs over one-ton. With two reversible face options, you can create up to 23 square feet (2 square meters) of non-repeating texture.



LIMESTONE

Redi-Rock Limestone blocks feature a natural split limestone texture that beautifully mimics actual stone. These blocks utilize a patented interlocking knob-and-groove system for easy installation and look great in any setting.



14 | Redi-Rock International redi-rock.com | 15







PROVEN, ENGINEERED SOLUTIONS

Designing critical wall structures is important work and Redi-Rock has the best resources available to make your job easier. These include:

- The Design Resource Manual
- Wall Analysis Software
- · Preliminary Height Guides

And so much more...



Eric Merluzzi, PE Project Engineer Watch the video at redi-rock.com/worcester

EASY INSTALLATION

Remember how fun it was to play with Lego blocks as a kid? Well installing Redi-Rock retaining walls is like that ... on a much larger scale. And to make it even easier, Redi-Rock has a ton of resources available to help you out:

- The Installation Guide
- Typical Construction Details
- The Block Library

And multiple other resources...

'We prefer to install a Redi-Rock wall due to the size of the block.



Matt Guigli Vice President of Guigli & Sons, Inc. Watch the video at redi-rock.com/worcester



